Logging into your SLU email:

Enter in your W number in the Username box. Be sure to include the W and your seven digit ID number (*for example*, W1234567).

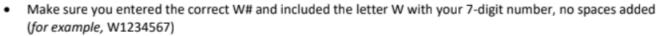
Enter your initial temporary password in the password box. Your initial temporary password is based on your birthdate: Smm-dd-yyyy

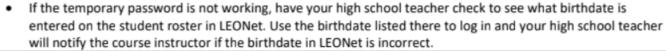
Be sure to use a capital S and include the dashes

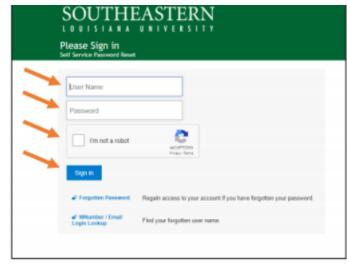
Click the "I'm Not A Robot" box

Click the Sign In button.

Troubleshooting Tip: If the system does not recognize you, double-check the following:







Use the smm-dd-yyy to get into your account and you MUST make a new password!!